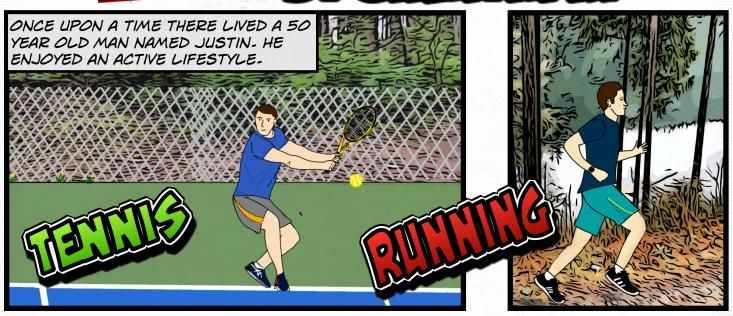



THE BUILTINGS














JUSTIN'S
SYMPTOMS
PERSIST - AFTER
SEVERAL MORE
DOCTOR'S
APPOINTMENTS OF
EXERCISES AND
TESTS, THE DOCTOR
REFERS JUSTIN TO A
NEUROLOGIST FOR
FURTHER
EVALUATION -

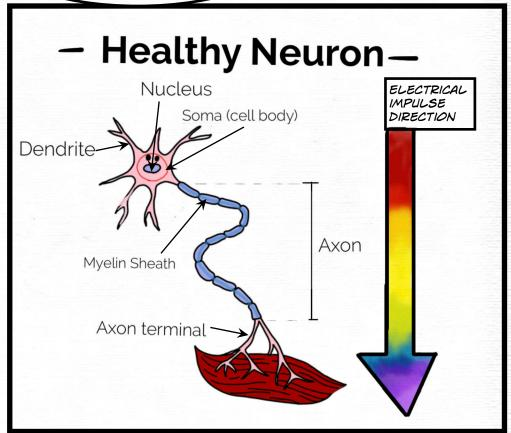




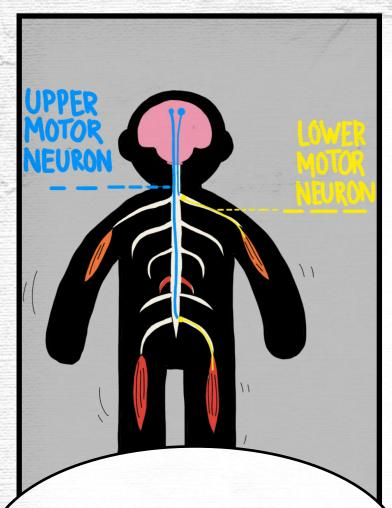




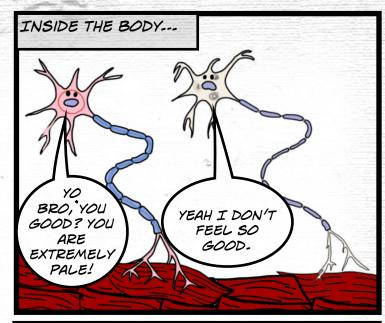


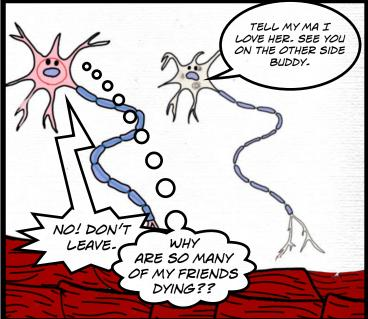



*ELECTROMYOGRAPHY (EMG) IS A DIAGNOSTIC PROCEDURE TO ASSESS THE HEALTH OF MUSCLES AND THE NERVE CELLS THAT CONTROL THEM. *EUKARYOTIC: CELL OR ORGANISM THAT HAS A CLEARLY DEFINED NUCLEUS



THE BRAIN SENDS ELECTRICAL IMPULSES ALONG
THESE MOTOR NEURONS TELLING A MUSCLE TO
CONTRACT, AND ENABLE US TO MOVE OUR BODIES AS
WE CHOOSE. IN ALS, THEESE MOTOR NEURONS STOP
SENDING SIGNALS AND THE MUSCLES WEAKEN,
LEADING TO PARALYSIS.














About the author





Gwenyth has finished off her first grade 8 PLP year. She is a learner that pushes herself to achieve her life goals and academic goals. When she's not in school or doing homework, she's probably doing a sport (hockey, tennis, swimming, field hockey, skiing), on a dog walk, or hanging out with friends. In her spare time she enjoys baking, journaling, art and suspenseful books.

She lives in Vancouver with her family and Hugo, her almost 1 and a half year old yellow labrador puppy. For more information about Gwenyth, visit her blog.